PHOENIX

READING

STATION HILL READING RG1 1NB









JUST 100M

FROM THE NEW READING STATION WITH ELIZABETH LINE CONNECTIONS TO LONDON.

Left: Reception Below Left: View of the building from Reading Station Below: Exterior

Description

Phoenix is a high quality town centre office building totalling 52,000 sq ft, arranged over ground and five upper floors - featuring a newly refurbished double height reception.

The available part first floor east has undergone a comprehensive refurbishment to offer 4,156 sq ft of fully fitted workspace complete with workstations, meeting rooms and kitchen breakout area.





A HIGHER SPECIFICATION

HIGH-END FINISHES
FOR THE MOST
DISCERNING
OCCUPIER.

Industry
commentators
state "Phoenix
is Reading's
most cycle friendly
workspace"

Green Credentials









New Facilities









Specification









Quality Building



Excellent natural light





Flexible and efficient floor plates



On-site parking ratio 1:978 sq ft



Clockwise from top left: Basement lockers Reception wayfinding Typical shower Secure cycle storage Way finding Car parking











MAKE YOUR MARK

READY FOR AN OCCUPIER TO MOVE IN RIGHT AWAY

Move in with ease

The fitted out floor, whilst retaining flexibility, features a contemporary and functional open plan kitchen, breakout areas, meeting rooms and a number of open plan desks in situ.

The space has been designed to enable occupiers to move into the space quickly without installation delays.



BREAKOUT AREAST FLOOR SUITE

SPACE THAT WORKS



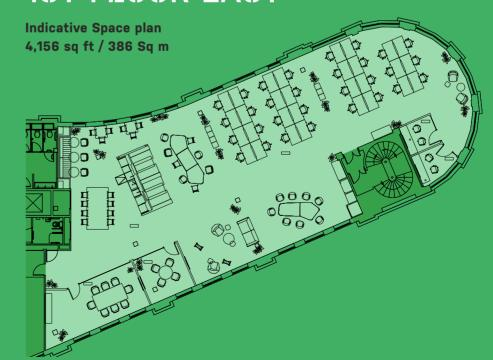
Accommodation

The part first floor east has been refurbished to a high standard, offering superb open plan office space.

FLOOR	SQ M	SQ FT
Fifth west		MarketCast
Fifth east		Simpro
Fourth		Apex Group
Third		XPS Pensions Group
Second		XPS Pensions Group
First west		Samsung
First east	386	4,156
TOTAL	386	4,156

^{*}Measurements are IPMS3.







For indicative purposes only. Not to scale. Floor measurements are IPMS3 areas.

Office Core

Workstations	30
Agile workstations	26
4 person meeting room	1
8 person meeting room	1
4 person booths	2
Collaboration space	1
Touchdown area	1
Phone booths	2
Kitchen / breakout	1
Total occupancy	56
Occupancy ratio	1:7 Sq M

_











Local Area

Reading features an illustrious mix of restaurants, coffee shops, bars and retailers offering everything you'll need from breakfast on-the-go to evening fine dining. You really do have it all on the doorstep.

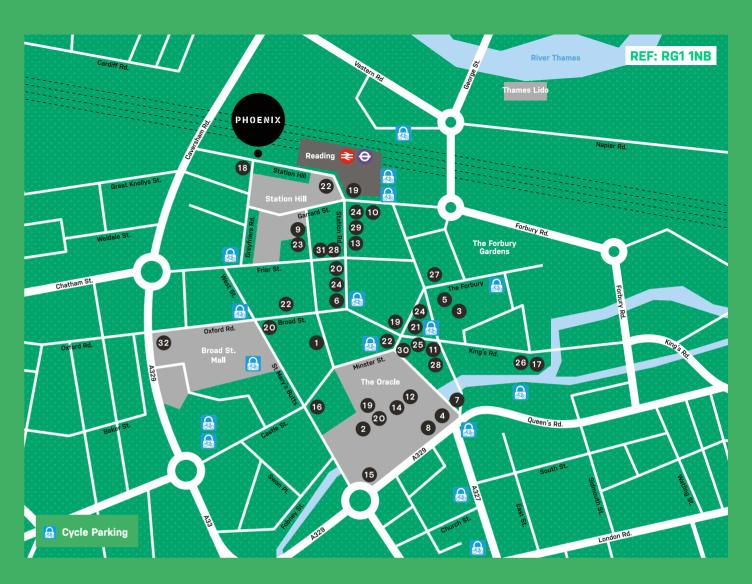


POP-UPS, RESTAURANTS, BARS & BOUTIQUES.

Clockwise from top left:
Bill's
Thames Lido
The Botanist
The Forbury
C.U.P.
The Three Guineas
Pho
The River Thames











Bars & Restaurants

01 Bill's

02 Café Rouge

03 Carluccio's

04 Côte Brasserie

05 Forbury's Restaurant

06 Itsu

07 London Street Brasserie

08 Miller & Carter

09 Milk

10 The Oakford Social

11 Pho

12 Pizza Express

13 Revolution

14 Slug & Lettuce

15 Wagamama

16 Zero Degrees

17 Zizzi

18 The Greyfriar of Reading

Cafés

19 Costa

20 Caffè Nero

21 Picnic

22 Pret A Manger

23 Shed

24 Starbucks25 Workhouse Coffee

26 Lincoln Coffee House

Hotels

27 The Forbury

28 Ibis

29 Malmaison

30 Mercure George

31 Novotel

32 Pentahotel

STATION HILL DEVELOPMENT

A 2 ACRE THRIVING
PUBLIC REALM FOR
BUSINESS & LEISURE





95,000 SQ FT OF NEW RETAIL, LEISURE AND F&B SPACE.

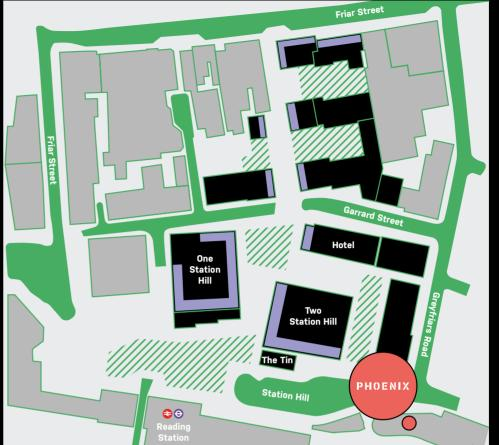


TWO ACRES OF LANDSCAPED AND MANAGED PUBLIC SPACE.



A BRAND NEW HOTEL AND 1,300 NEW HOMES.





SITE PLAN

PHASES 182 COMPLETION AUTUMN 2024

- ☐ Buildings
- Retail / Leisure
- Roads
- Parks / Landscaping



Site Plan for indicative purposes only.



AMONGST THE **BIG NAMES**

AN ENVIABLE LOCATION THAT MAKES SENSE.



Above: River Thames Above Right: Reading Station

Reading

Reading has long been renowned with being one of the best places to live and work in the UK, this is based key indicators such as wellbeing, employment, health, income and skills*.

1ST PWC GROWTH REPORT FOR CITIES IN THE UK*

2ND MOST **PROSPEROUS** CITY IN THE UK**



13 OF THE WORLD'S TOP 30 BRANDS ARE HERE

4TH HIGHEST START-UP RATE IN THE UK***





Local Occupiers





Deloitte.



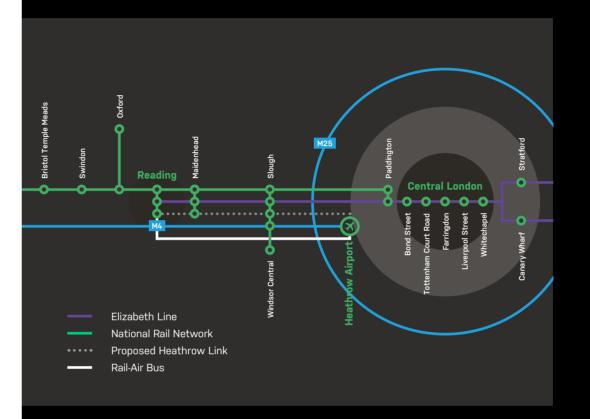


allada CISCO









By Road

With easy access to the M4 at three junctions, Reading is ideally positioned to take advantage of the wider national motorway network and the M25.

M4 (J11)	3.5	miles
M4 (J12)	5	miles
M4 (J10)	5.5	miles
Bracknell	12	miles
M3 (J3)	16	miles
Basingstoke	17	miles
Maidenhead	19	miles
Slough	23	miles
M25 (J15)	24	miles
Oxford	26	miles
Heathrow	27	miles
Central London	44	miles
Southampton	47	miles
Gatwick	56	miles
Birmingham	103	miles

RIGHT ON TIME

READING TO LONDON IN 27 MINS.

By Rail

Heathrow Airport will be even easier to reach once a new £500m rail link is complete, this will mean passengers will no longer have to travel via London Paddington to reach the airport by train. The Elizabeth Line from Reading station has reduced travel times into Central London and beyond.



Reading

 $\rightleftharpoons \ominus$

minutes

Paddington ₹ ⊕ ⊕

Bond St

 Θ

Farringdon

 $\Rightarrow \Theta \Theta$





Liverpool St $\rightleftharpoons \Theta \Theta \Theta$

Canary Wharf $\Theta \Theta \Theta$

Journey times taken from the building. Source: TfL *Times calculated from a combination of National Rail and Elizabeth Line.

^{*} PWC Good Growth Cities Index 2017. ** Barclays UK Prosperity Map. *** livingreading.co.uk



STATION HILL READING RG1 1NB

CONTACT



James Shillabeer

07824 663 594 jamesshillabeer@brayfoxsmith.com

Richard Harding

07730 817 019 richardharding@brayfoxsmith.com



Tom Fletcher

07752 127 413 tom@hatch-re.com

Charlie Benn

07563 383 443 charlie@hatch-re.com

Misrepresentations Act 1967: Whilst all the information is believed to be correct, neither the agents nor the client guarantee its accuracy nor is it intended to form any part of any contract. All areas quoted are approximate. November 2024.

Designed by Cre8te - 020 3468 5760 - cre8te.london

PHOENIXREADING.SPACE